MARKET STATISTICS

**NGX CONSUMER GOODS** 

NGX OIL/GAS

Source: NGX, Cowry Research

**NGX IND** 

# Cowry Daily Market Insight 25 April 2024

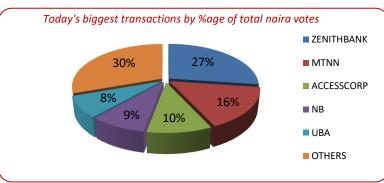
MPR: 24.75%

Mar'24 Inflation Rate: 33.20% FY 2023 Real GDP: 2.74%

Local Bourse Sees Marginal Increase as All-Share Index Edges Up; NIBOR Declines on System Liquidity Ease.....

The local bourse closed the session with a marginal increase, as the All-Share index edged up by 5 basis points to settle at 98,169.30 points. Similarly, the market capitalization of listed equities saw a slight uptick of 0.05% to reach N55.52 trillion. Noteworthy contributors to today's gains included TRANSCOHOT, LIVESTOCK, TANTALIZER, SUNUASSUR, and WAPIC, posting share price increases of 9.75%, 9.42%, 9.38%, 7.44%, and 6.15%, respectively. However, despite the overall uptrend, the Exchange recorded more losers (24) than gainers (16), reflecting subdued trading activity. Total deals, volume, and value all experienced declines, down by 6.20%, 24.90%, and 31.95%, totaling 7,417 trades, 297.20 million units, and N6.52 billion, respectively. Sectoral performance was mixed, with the Banking and Consumer Goods indexes declining by 1.10% and 0.05%, while the Insurance index gained 0.88%. The Oil/Gas and Industrial Goods indexes remained unchanged. ZENITHBANK emerged as the most traded security by volume and value, with 48.49 million units valued at N1.77 billion exchanged in 577 deals.





PREVIOUS

1,576.91

1.272.53

4,704.50

TODAY'S%

WARRETSTATISTICS	CLOSE	TILLVIOUS	10DA1 3/0	110 /0
All Share Index (ASI)	98,169.30	98,121.30	0.05	31.288
Deals	7,417	7,907	(6.20)	
Volume (millions)	297.20	395.75	(24.90)	
Value (₩' Millions)	6,516.10	9,576.08	(31.95)	
Market Cap (₩' billions)	55,520.89	55,494.25	0.05	35.690
SECTORED INDICES	CLOSE	PREVIOUS	TOD	<b>ΑΥ'S</b> % Δ
NGX BANKING	760.55	769.03	-	1.10
NGX INSURANCE	383.73	380.40	0.88	

1,576.19

1,272.53

4,704.50

TENOR	NIBOR as @ 25/04/2024	NIBOR as @ 24/04/2024	PPT
Overnight	30.2500	31.4600	-1.21
1 Month	22.6800	24.7500	-2.07
3 Months	23.5800	24.3600	-0.78
6 Months	24.5000	25.1400	-0.64

Source: FMDQ

TENOR	NITTY as @ 25/04/2024	NITTY as @ 24/04/2024	PPT
1Month	19.6500	19.9200	-0.27
3 Months	19.3600	20.0100	-0.65
6 Months	21.2300	21.4300	-0.20
12 Months	25.3100	25.9700	-0.66

Source: FMDQ

Bond Name	Maturity (Years)	Bid Price	Daily	Offeryield	Yield YTD PPT Δ
16.29% FGN MAR 2027	10	95.25	0.00	18.45%	0.054
12.50% FGN MAR 2035	15	70.38	0.00	19.03%	0.041
16.25% FGN APR 2037	20	87.21	0.00	18.92%	0.035
12.98% FGN MAR 2050	30	71.09	0.00	18.33%	0.022

Source: FMDQ

EurobondName	Maturity (Years)	Bid Price	Daily Δ	Offer Yield	Yield YTD PPT Δ
6.50 NOV 28, 2027	10	92.20	-0.32	9.10%	0.001
7.69% FEB 23, 2038	20	78.19	-0.79	10.76%	0.006
7.62% NOV 28, 2047	30	73.67	-0.91	10.71%	0.008

Source: FMDQ

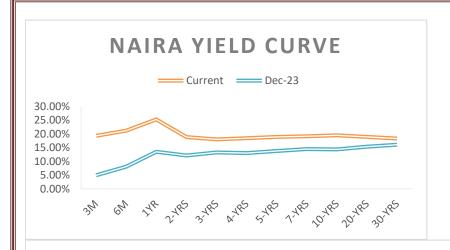
-0.05

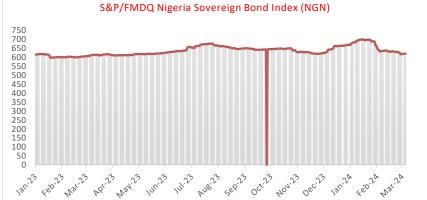
0.00

0.00



# Cowry Daily Market Insight 25 April 2024





USD/NGN Exchange Rate	25/04/2024	Previous	Daily %
I&E FX	₦1,309.88	₩1,308.52	0.10%
Parallel	₩1,400	₩1,305	7.28%

Major Currencies & Commodities	25/04/2024	Daily %	Yearly %
EURUSD	1.0712	0.11%	-2.97%.
GBPUSD	1.249	0.26%	0.20%
USDZAR	19.0562	-0.93%.	3.47%
USDEGP	47.9001	-0.02%.	54.77%
Crude Oil, \$/bbl	82.141	-0.68%.	10.52%
Brent, \$/bbl	87.443	-0.52%.	12.31%
Natural Gas, \$/MMBtu	1.638	-1.00%.	-28.98%.
Coal, \$/T	135.5	-0.91%.	-28.33%.
Gold, \$/t.oz	2332.89	0.72%	17.09%
Wheat, \$/Bu	598.25	-2.41%.	-4.70%.
Palm Oil, MYR/T	3872	-1.80%.	8.46%
Cocoa, \$/T	11325.5	-0.62%.	257.00%

### **Money Market**

In the money market, NIBOR rates decreased across board for all tenor buckets, reflecting improved liquidity in the financial system. Notably, the Overnight NIBOR decreased by 121 basis points, settling at 30.25%. In the same manner, key money market rates such as the open repo rate (OPR) and overnight lending rate (OVN) nosedived to conclude at 27.08% and 28.35%, respectively.

In the Nigerian Interbank Treasury Bills market, the Nigerian Interbank Treasury Bills True Yield (NITTY) exhibited a downward trend across tenor gauges. NITTY rates decreased by 0.27%, 0.65%, 0.20%, and 0.66% for the 1-month, 3-month, 6-month and 12-month periods. Thus, the average secondary market yield for Nigerian Treasury Bills declined by 3.10% to close at 21.79%.

#### **Bond Market**

In the secondary market for FGN Bonds, trading activity was on a cautious thread, as a result, the average yield declined marginally by 0.01% to close at 18.96%.

In Nigeria's sovereign Eurobonds market, negative trading activity contributed to a rise in the average yield by 0.13% to 10.03%.

## Foreign Exchange Market

In the foreign exchange market, the Naira experienced a 0.10% depreciation against the dollar, concluding at \$1,309.88 at the official rate, and \$1,400 in the parallel market.

## **Global Commodity Market**

At 3:30 p.m. GMT+1, Oil prices experienced a negative outcome. Brent crude decreased by 0.52%, to close at \$87.44 per barrel, and WTI crude saw a decline, dropping by 0.68% to \$82.14 per barrel.

Source: FMDQ, Trading Economics, OilPrice.com, S&P Dow Jones, Cowry Research



# Cowry Daily Market Insight 25 April 2024

Corporate Bond Issuer	Description	Issue Date	Maturity Date	Coupon (%)	Yield (%)	Daily $\Delta$
DANGOTE CEMENT PLC	11.25 DANGCEM IA 30-MAY-2024	26-May-21	30-May-24	11.25	26.03	-0.71
FLOUR MILLS OF NIGERIA PLC	11.10 FLOURMILLS IIIB 27-FEB-2025	27-Feb-20	27-Feb-25	11.10	23.52	-1.42
LAPO MFB SPV PLC	13.00 LAPO MFB II 30-MAR-2025	30-Mar-20	30-Mar-25	13.00	20.30	-0.58
DANGOTE CEMENT PLC	12.50 DANGCEM I 30-APR-2025	24-Apr-20	30-Apr-25	12.50	21.61	0.01
UNITED CAPITAL PLC	12.50 UNICAP I 28-MAY-2025	28-May-20	28-May-25	12.50	23.17	-3.69
PARTHIAN PARTNERS FUNDING SPV PLC	13.50 PAPF SPV I 27-Jul-2025	27-Jul-22	27-Jul-25	13.50	20.64	0.01
UNION BANK OF NIGERIA PLC	15.75 UNION II 3-SEP-2025	07-Sep-18	03-Sep-25	15.75	19.85	0.01
STERLING INV. MGT. PLC	16.25 STERLING INV. II 6-OCT-2025	05-Oct-18	06-Oct-25	16.25	22.06	0.01
WEMA FUNDING SPV PLC	16.50 WEMA FUNDING SPV II 12-OCT- 2025	12-Oct-18	12-Oct-25	16.50	22.10	0.01
CORONATION MB FUNDING SPV PLC	6.25 CORO MB SPV I 30-NOV-2025	30-Nov-20	30-Nov-25	6.25	20.65	0.01
FLOUR MILLS OF NIGERIA PLC	5.50 FLOURMILLS IV A 15-DEC-2025	14-Dec-20	15-Dec-25	5.50	19.24	0.00
CARDINALSTONE FINANCING SPV PLC	7.00 CARDINAL SPV I 30-DEC-2025	30-Dec-20	30-Dec-25	7.00	19.98	-0.39
FSDH FUNDING SPV PLC	8.50 FSDH SPV PLC IA 16-FEB-2026	16-Feb-21	16-Feb-26	8.50	19.19	0.00
FSDH FUNDING SPV PLC	8.00 FSDH SPV PLC IB 16-FEB-2026	16-Feb-21	16-Feb-26	8.00	19.19	0.00
MECURE INDUSTRIES FUNDING SPV PLC	13.00 MECURE SPV PLC I 31-MAR-2026	31-Mar-21	31-Mar-26	13.00	21.52	0.01
FLOUR MILLS OF NIGERIA PLC	14.5 FLOURMILL I 9-MAY-2026	09-May-23	09-May-26	14.50	20.05	0.01
DANGOTE CEMENT PLC	12.50 DANGCEM IB 30-MAY-2026	26-May-21	30-May-26	12.50	19.18	0.00
ACCESS BANK PLC	15.50 ACCESS BANK 23-JUL-2026	23-Jul-19	23-Jul-26	15.50	21.22	0.01
MTN NIGERIA COMMUNICATIONS PLC	13.50 MTNN IA 30-SEP-2026	30-Sep-22	30-Sep-26	13.50	19.29	0.00
SUNDRY FOODS FUNDING SPV PLC	13.50 SUNDRY SPV PLC I 15-DEC-2026	15-Dec-21	15-Dec-26	13.50	19.57	0.01
EAT & GO FINANCE SPV PLC	14.25 EAT & GO FINANCE SPV 17-DEC- 2026	17-Dec-19	17-Dec-26	14.25	21.13	0.01
DANGOTE CEMENT PLC	11.85 DANGCEM IIA 30-APR-2027	27-Apr-22	30-Apr-27	11.85	20.23	0.40
AXXELA FUNDING 1 PLC	14.30 AXXELA I 20-MAY-2027	20-May-20	20-May-27	14.30	20.99	0.00
ACCELEREX SPV PLC	14.00 ACSP I 15-JUN-2027	15-Jun-22	15-Jun-27	14.00	21.54	0.00
NOVAMBL INVESTMENTS SPV PLC	12.00 NOVAMBL SPV I 23-JUL-2027	23-Jul-20	23-Jul-27	12.00	23.12	0.29
UNICAP	15.00 UNICAP II 14-SEP-2027	14-Sep-22	14-Sep-27	15.00	21.08	0.22
*NMRC	7.20 NMRC III 2-NOV-2027	02-Nov-20	02-Nov-27	7.20	21.66	0.00
VIATHAN FUNDING PLC	16.00 VIATHAN (GTD) 14-DEC-2027	15-Dec-17	14-Dec-27	16.00	19.17	0.00

www.cowryasset.com



Corporate Bond Issuer	Description	Issue Date	Maturity Date	Coupon (%)	Yield (%)	Daily ∆
FLOUR MILLS OF NIGERIA PLC	6.25 FLOURMILLS IV B 14-DEC-2027	14-Dec-20	14-Dec-27	6.25	20.68	0.12
BUA CEMENT PLC	7.50 BUACEM I 30-DEC-2027	30-Dec-20	30-Dec-27	7.50	19.16	0.00
*ARADEL HOLDINGS PLC	17.00 ARAD I 13-JAN-2028	13-Jan-23	13-Jan-28	17.00	19.47	0.07
MTN NIGERIA COMMUNICATIONS PLC	13.00 MTN COM PLC I 5-MAY-2028	05-May-21	05-May-28	13.00	20.03	0.14
DANGOTE CEMENT PLC	13.50 DANGCEM IC 30-MAY-2028	26-May-21	30-May-28	13.50	19.98	0.00
C&I LEASING PLC	15.50 C&I LEASING II 3-JUN-2028	03-Jun-21	03-Jun-28	15.50	20.90	0.00
CERPAC RECEIVABLES FUNDING SPV PLC	14.50 CERPAC-SPV III 15-JUL-2028	10-Sep-21	15-Jul-28	14.50	21.88	0.12
SUNDRY FOODS FUNDING SPV PLC	16.00 SUNDRY SPV PLC II 23-OCT-2028	23-Oct-23	23-Oct-28	16.00	20.27	0.36
ARDOVA PLC	13.30 ARDOVA PLC IA 12-NOV-2028	12-Nov-21	12-Nov-28	13.30	19.76	0.00
EAT & GO FINANCE SPV PLC	13.25 EAT & GO FINANCE SPV 8-MAR-2029	08-Mar-22	08-Mar-29	13.25	22.12	0.31
PRESCO PLC	12.85 PRESCO PLC 5-APR-2029	05-Apr-22	05-Apr-29	12.85	21.07	0.31
DANGOTE CEMENT PLC	12.35 DANGCEM IIB 30-APR-2029	27-Apr-22	30-Apr-29	12.35	20.26	0.00
UNION BANK OF NIGERIA PLC	16.20 UNION III 27-JUN-2029	27-Jun-19	27-Jun-29	16.20	22.54	0.00
DANGOTE INDUSTRIES FUNDING PLC	12.75 DANGIFP IA 19-JUL-2029	19-Jul-22	19-Jul-29	12.75	21.06	0.00
GEREGU POWER PLC	14.50 GERP   28-JUL-2029	28-Jul-22	28-Jul-29	14.50	22.12	0.40
*NMRC	14.90 NMRC I 29-JUL-2030	29-Jul-15	29-Jul-30	14.90	20.01	0.10
TSL SPV PLC	10.00 TSL SPV I (GTD) 6-OCT-2030	06-Oct-20	06-Oct-30	10.00	21.76	0.29
FBNQ MB FUNDING SPV PLC	6.25 FBNQ MB SPV II 16-DEC-2030	16-Dec-20	16-Dec-30	6.25	20.63	0.00
FIDELITY BANK PLC	8.50 FIDELITY I 7-JAN-2031	07-Jan-21	07-Jan-31	8.50	20.64	0.00
PRIMERO BRT SECURITISATION SPV PLC	17.00 PRIMERO BRT-SPV 27-OCT-2031	24-May-19	27-Oct-31	17.00	22.43	0.00
MTN NIGERIA COMMUNICATIONS PLC	12.75 MTN COM PLC II 4-NOV-2031	04-Nov-21	04-Nov-31	12.75	20.62	0.00
ARDOVA PLC	13.65 ARDOVA PLC IB 12-NOV-2031	12-Nov-21	12-Nov-31	13.65	20.72	0.07
GPC-SPV COMPANY PLC	13.00 GPC SPV PLC (GTD) 23-NOV-2031	23-Nov-21	23-Nov-31	13.00	20.05	0.00
PAT DIGITAL INFRA FUND SPV PLC	13.25 PAT SPV PLC (GTD) 2-FEB-2032	02-Feb-22	02-Feb-32	13.25	20.35	0.00
DANGOTE CEMENT PLC	13.00 DANGCEM IIC 30-APR-2032	27-Apr-22	30-Apr-32	13.00	21.17	0.00
DANGOTE CEMENT PLC	13.00 DANGCEM IIC 30-APR-2032	19-Jul-22	19-Jul-32	13.50	21.36	-0.05
MTN NIGERIA COMMUNICATIONS PLC	14.50 MTNN IB 30-SEP-2032	30-Sep-22	30-Sep-32	14.50	20.63	-0.09
DANGOTE INDUSTRIES FUNDING PLC	13.50 DANGIFP IB 19-JUL-2032	19-Jul-22	19-Jul-32	16.75	21.62	-0.13
*NMRC	13.80 NMRC II 15-MAR-2033	21-May-18	15-Mar-33	13.80	20.30	0.00
GEL UTILITY FUNDING SPV PLC	15.15 GEL UTILITY-SPV (GTD) 28-AUG-2034	28-Aug-19	28-Aug-34	15.15	21.19	0.00
LFZC FUNDING SPV PLC	13.25 LFZC II 16-MAR-2042	10-May-22	16-Mar-42	13.25	19.93	0.00
LFZC FUNDING SPV PLC	15.25 LFZC III 29-MAR-2043	29-Mar-23	29-Mar-43	19.76	19.86	0.00
FCMB GROUP PLC	16.00 FCMB I (PERP)	16-Feb-23	-	16.00	20.99	0.00
FCMB GROUP PLC	16.00 FCMB II (PERP)	24-Oct-23	-	16.00	20.26	0.00

www.cowryasset.com



www.cowryasset.com